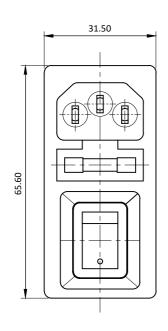
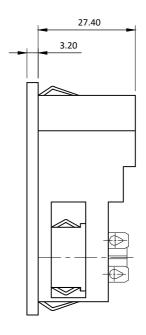
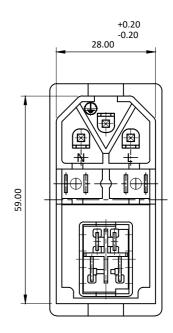
PRODUCT CODE:- EMI-12 (Series) CATEGORY:- IEC INLET

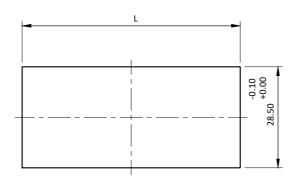
BASIC DIMENSIONS:-







PANEL CUTOUT:-



SR.NO	PANEL THICKNESS	LENGTH (L)
1	0.80 TO 1.5mm	61.10 +0.20
2	1.50 TO 2.50mm	61.50 +0.20

			T					APP	10.02.18		GJG			•	_					
								СНК	10.02.18		DPP		Plot E-4, Kagal Five Star MIDC, Kagal, Kolhapur,						lhapur,	
								DRN	10.02.18		VICKY	ELCOM MH - 416236, India Elcom International Pvt. Ltd.								
REV		IS		WAS	DATE	SIGN	APP.	BY	DATE		SIGN	www.elcom-in.com								
UN:	P.TOLI	ERANCE		DIMNS. IN	WT(Gm)		SCALE		PROJECTIO	PROJECTION SHEET					DF	RAW	ING I	NUM	IBER	
OVER	-	1	10	mm		Max.		NTS.	J	4										REVISION
UP TO	1	10	-	Moulding,	plating deta	ils as per	Bill of I	Material	 	∌	1 OF 2	Р	Е	мΙ	1	2	0	l 1	2	REVISION
±	0.2	0.3	0.5		d colour is B					一 単		·	-			_	ľ		-	0

F:ENG-08.00

Note: Technical specifications are subject to change without prior notice

PRODUCT CODE:- EMI-12 (Series) CATEGORY:- IEC INLET

SPECIFICATION TABLE:-

SR.NO.		PARAMETER	SPECIFICATION										
1	V/A Rating		10A 250V AC										
2	Switch Rating		4A : Standard										
			6A , 10A (On request, Please refer ordering code)										
3	Contact Resista	ance (Initial)	10 mohms max.										
4	Insulation Resis	stance At 500 V DC	1000 Mohms min.										
5	H.V.Break Dow	n Test (For 1-Minute)	2 KV AC										
6	Panel Thicknes	S	0.8 to 2.50										
7	Mounting		Panel, Snap-in type										
8	Terminals		Solder-type or Fast-on										
9	Permissible	(a) With/Without Load	-25° To 70°C										
	Temp.	(b) For Soldering	270°C for 5 Sec. max.										
10	Material	(a) Body	Nylon-6, GF20%, V-2.										
		(b) Terminals	Brass, Tin plating										
		(c) Contacts	Connector-Brass/Copper Tin plating, Switch-Silver plating.										
11	Reference Stan	dards	IEC 60320-1, IEC 61058-1, IEC 60127-6, CSA : C22.2 No.60320-1-11										
12	Compliance Ma	rking	CE, ROHS										
13	Approvals		c \$3 2										

ORDERING CODE DESCRIPTION:-

Series Switch type

12 Illuminated

13 Non-Illuminated

Switch/Fuse holder

NO Suffix With Switch
NS No Switch
F Fuse link slow blow

Switch Current rating

NO Suffix 4A Switch
G 6A Switch
H 10A Switch

Switch Color Code

03	Black
04	Red
07	Green

FOR EXAMPLE

EMI

EMI-12	INLET WITH 4A RATING
EMI-12-G	INLET WITH 6A RATING
EMI-12-H	INLET WITH 10A RATING

								APP	10.02.18		GJG	_6_•					Plot E-4, Kagal Five Star				
								СНК	10.02.18		DPP	ELCOM					MIDC, Kagal, Kolhapur, MH - 416236, India				
								DRN	10.02.18		VICKY	Elcom International Pvt.					,				
REV		IS		WAS	DATE	SIGN	APP.	ВҮ	DATE		SIGN	www.elcom-in.com									
UN	SP.TOLE	RANCE		DIMNS. IN	WT(Gm)		SCALE		PROJECTIO	TION SHEET		DRAV				AWI	WING NUMBER				
OVER	<u> </u>	1	10	mm		Max.		NTS.	,	\$			Т	Т	Т					REVISION	
UP TO	1	10	-	Moulding,	plating detai	ls as per	Bill of I	Material	 	∌		РΙ	εΙг	иΙ	ıl	2	0	1	2	KEVISION	
±	0.2	0.3	0.5	Unspecified	d colour is Bl	ack, GF:	Glass fil	led.	\	Y	2 OF 2	Ė	- ·	``	1	_		-		0	

F:ENG-08.00